


KM Series 3.3V CMOS kHz Crystal Oscillator

2.0 x 1.6mm

3.3V CMOS 32.768kHz





2.0 x 1.6mm Ceramic SMD

Product Features

- 32.768 kHz
- 3.3V CMOS compatible logic levels
- Low power standby mode (< 10μ A)
- Low power active mode (< 80μ A)
- Designed for standard reflow and washing techniques
- Pb-free and RoHS/Green compliant

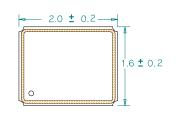
Product Description

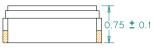
The KM Series real time clock oscillator achieves superb stability over a broad range of operating conditions. The output clock signal is compatible with LVCMOS/LVTTL logic levels. The device, available on tape and reel, is contained in a 2.0 x 1.6mm surface-mount ceramic package.

Applications

Real-Time Clock Oscillator Standby clock source

Package: (Scale: none. Dimensions are in mm)

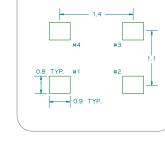




#2

0.5

0,475



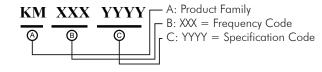
Recommended Land Pattern:

Pin Functions:

• www.saronix-ecera.com

Pin	Function					
1	OE					
2	Ground					
3	Clock Output					
4	V _{DD}					

Part Ordering Information:



Following the above format, SaRonix-eCera part numbers will be assigned upon confirmation of exact customer requirements.

SaRonix-eCera[™] is a Pericom® Semiconductor company



13-0014

US: +1-408-435-0800 TW: +886-3-4518888

Nov. 26, 2013 1

KM Series 3.3V CMOS kHz Crystal Oscillator 2.0 x 1.6mm

Electrical Performance

Parameter	Min.	Тур.	Max.	Units	Notes
Output Frequency		32.768		kHz	As specified
Supply Voltage	+2.97	+3.3	+3.63	V	
Supply Current, Output Enabled		60	80	μΑ	
Supply Current, Standby Mode			10	μΑ	Output Hi-Z
Frequency Stability			±20 to ±50	ppm	See Note 1 below
Operating Temperature Range	-20		+70	°C	As specified
	-40		+85		As specified
Output Logic 0, V _{OL}			0.1 V _{DD}	V	
Output Logic 1, V _{OH}	0.9 V _{DD}			V	
Output Load			15	pF	See Note 2 below
Duty Cycle	45		55	%	measured 50% of V_{DD}
Rise and Fall Time			15	ns	measured 10/90% of V_{DD}

Notes:

1. As specified. Stability includes all combinations of operating temperature, load changes, rated input (supply) voltage changes, initial calibration tolerance (25°C), aging (1 year at 25°C average effective ambient temperature), shock and vibration.

2. For specifications other than those listed, please contact sales.

Output Enable / Disable Function

Parameter	Min.	Тур.	Max.	Units	Notes
Input Voltage (pin 1), Output Enable	0.7 V _{DD}			V	or open
Input Voltage (pin 1), Output Disable (low power standby)			0.3 V _{DD}	V	Output is Hi-Z
Internal Pullup Resistance		470		kΩ	
Output Disable Delay			100	ns	
Output Enable Delay			2	ms	

Absolute Maximum Ratings

Parameter	Min.	Тур.	Max.	Units	Notes
Storage Temperature	-55		+125	°C	

For the latest product information visit: http://www.pericom.com/products/crystals-and-crystal-oscillators/xo/?part=KM+3.3

For test circuit go to: <u>http://www.pericom.com/pdf/sre/tc_cmos2.pdf</u>

For soldering reflow profile and reliability test ratings go to: <u>http://www.pericom.com/pdf/sre/reflow.pdf</u>

For tape and reel information go to: http://www.pericom.com/pdf/sre/tr_2016_xo.pdf

SaRonix-eCera™ is a Pericom® Semiconductor company • US: +1-408-435-0800 TW: +886-3-4518888 • www.saronix-ecera.com

